


Model Overview and Evidence

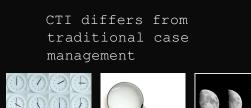
Dan Herman Sarah Conover Ezra Susser

Columbia University & New York State Psychiatric Institute

Research support provided by National Institute of Mental Health New York State Office of Mental Health Columbia University Mailman School of Public Health

CTI aims to solidify supports as it spans the period of transition










Time limited Focused Three phases

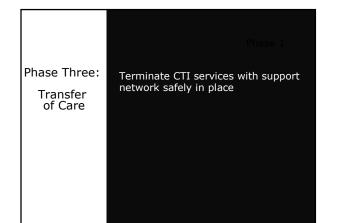
Focus is on selected risk areas

- Psychiatric treatment and medication management
- Money management
- Housing crisis management
- Substance abuse
- · Family psychoeducation



- Home visit
- "Introduce" clients to • providers
- Meet with caregivers
- Substitute for caregivers
- Help negotiate ground-rules for relationships
- Mediate conflicts
- Assess potential of support system

- Monitor effectiveness of support system
- Modify as necessary
- Less frequent meetings
- · Crisis intervention and troubleshooting



Consultation but little direct service

- Ensure key caretakers meet and agree on longterm support system
- Formally recognize end of intervention and relationship



Design

- randomized trial
- 100 men with SMI
- following discharge
- 9-month intervention/ 18-month follow-up

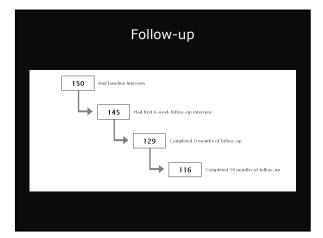
Fort Washington Armory Susser, Valencia, et. al. 1997

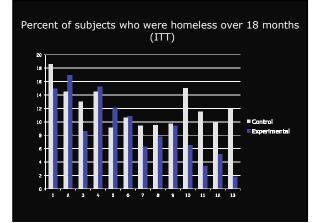
<u>Results</u>

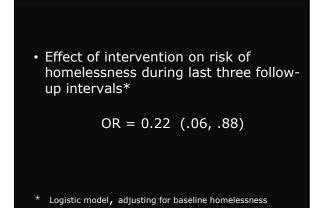
- 3-fold reduction in risk of homelessness
- Effect persisted beyond 9 months
- CTI in the Transition from Hospital to Community Herman, Susser & Conover, unpublished
 - randomized trial
 - 150 men & women with SMI
 - following discharge
 - 9-month intervention / 18-month follow-up

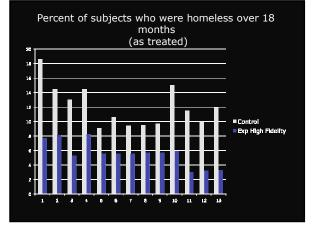
Sample

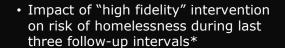
- 75% males
- 60% African-American
- Multiple homeless episodes and hospitalizations
- Schizophrenia or schizoaffective disorder
- Substance use





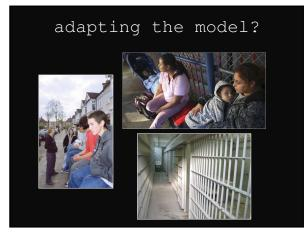






$$OR = 0.10(.03, .35)$$

* IV analysis using two-stage model, group assignment as instrument and high fidelity intervention as treatment, adjusting for baseline homelessness



www.criticaltime.org dbh14@columbia.edu

Demographic			
CIIC	Total Sample	Experimenta	Control
Male	71.3	67.5	75.3
Female	28.7	32.5	24.7
Age			
18-29	22	24.7	19.2
30-39	34	32.5	35.6
40-45	24	24.7	23.3
46 plus	20	18.2	21.9
Ethnicity			
African- American	62	62.3	61.6
Latino	15.3	14.3	16.4
White	16.7	18.2	15.1
Other	6	5.2	6.8

Diagnosis			
	Total	Experiment	Control
Schizophrenia	61.3	62.3	60.3
Schizoaffective	34.7	31.2	38.4
Other	4.0	6.4	1.4
Substance abuse			
No use or	10	10.4	9.6
Use w/o abuse or dependence	10	15.6	4.1
Abuse w/o	26.7	23.4	30.1
Dependence	53.3	50.6	56.2

Lifetime homelessness			
	Total	Experiment	Control
Times homeless			
One	21.1	24	18.1
2 to 4	44.9	38.7	51.4
5 to 9	20.4	24	16.7
10 or more	13.6	13.3	13.9
Longest episode			
LT one week	9	9.3	8.6
One week to 3	22.1	21.3	22.9
3 months to one	29	25.3	32.9
One year or more	40	44	35.7
Age first homeless (mean)	25.8	25.1	26.6

Recent homelessness

	Total	Experiment	Control
Homeless nights during previous three months			
None	18.2	14.5	22.2
1-7	13.5	14.5	12.5
8-29	13.5	14.5	12.5
30-89	16.9	23.7	9.7
90	37.3	32.9	43.1

Treatment history			
	Total	Experiment	Control
Lifetime psychiatric			
One	9	13.2	4.3
Two to four	20.7	21.1	20.3
5 to nine	32.4	36.8	27.5
10 or more	38	28.9	48.8
Outpatient commitment			
Current or	8.2	6.6	9.8
Past	6.1	6.6	5.6
Never	85.7	86.8	84.5

Criminal justice				
Involvement Total Sample Experimental Control				
Times in jail or				
None	21.4	20	22.9	
One	26.9	29.3	24.3	
2 to 4	29	33.3	24.3	
5 or more	22.3	17.3	28.6	
Currently on probation or parole	6.1	6.5	5.6	

Length of stay